
# PCLD-789D

### **Amplifier and Multiplexer Board**



#### **Features**

- Multiplexes 16 differential inputs to one A/D input
- Expands a PC-LabCard<sup>™</sup> product's analog inputs to 128 channels
- High-grade instrumentation amplifier provides switch selectable gains of 1, 2, 10, 50, 100, 200, 1,000
- Onboard cold-junction compensation circuits for direct thermocouple measurement
- Built-in signal conditioning functions include filter, attenuator and current shunt
- Second connectors onboard allow daisy chaining
- Screw-clamp terminal blocks permit easy and reliable connections

#### Introduction

PCLD-789D is a front-end signal conditioning and channel multiplexing daughterboard for use with PC-LabCard<sup>TM</sup> product's analog input ports. It multiplexes 16 differential input channels into a single A/D converter input channel. You can cascade up to ten PCLD-789Ds, allowing a single data acquisition card to access 160 analog input channels.

PCLD-789D has DB37 and 20-pin flat cable connectors and lets your PCL-818L or PCL-818HD access up to 128 channels without using an additional digital output cable to select channels. The PCLD-789D uses a high-grade instrumentation amplifier that provides switch-selectable gains of 1, 2, 10, 50, 100, 200 and 1,000. This amplifier lets you accurately measure low-level signals with your PC-LabCard™ product. The board also contains a cold-junction sensing circuit that allows direct temperature measurement from thermocouple transducers. A wide variety of thermocouples are supported with software compensation and linearization.

## **Specifications**

#### I/O

24.4 mV/°C. 0 V at 0°C

16 differential

- Cold-junction Compensation
- Input Channels Input Conditions

•			
Gains	CMRR	Nonlinearity	Setting Time
1,000	125 dB	0.005% FSR	75 µsec.
100	115 dB	0.005% FSR	15 µsec.
10	105 dB	0.007% FSR	15 µsec.
1	85 dB	0.015% FSR	15 µsec.

- Input Range
- ±10 V max. depending on the selected gain
- Output Range ±10 V max.
- Overvoltage Protection ±30 V continuous

#### General

1/0.

Connectors

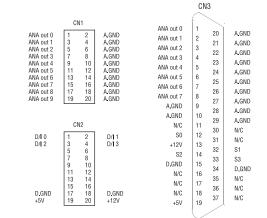
Controller:

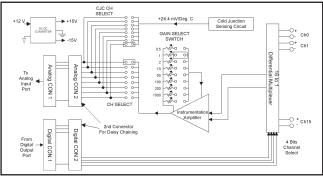
- 1 x DB37 male connector 2 x 20-pin box header for daisy chaining
- Screw terminals
- Dimensions (L x W) 205 x 114 mm (8.1" x 4.5")
- Mounting Power Consumption
- 4 x screw holes for flat surface mounting
- 5 V @ 30 mA max, 12 V @ 80 mA max.

### **Ordering Information**

- PCLD-789D Amplifier and Multiplexer Board w/ 1m DB37 Cable
- PCL-10137-1E DB37 Cable, 1 m
- PCL-10137-2E DB37 Cable, 2 m
- DB37 Cable, 3 m PCL-10137-3E
- PCL-10120-1E 20-pin Flat Cable, 1 m
- PCL-10120-2E 20-pin Flat Cable, 2 m

## **Pin Assignments**





**Block Diagram**